


New Product

U(F,B)8BT thru U(F,B)8DT

Vishay General Semiconductor

Ultrafast Rectifier



PRIMARY CHARACTERISTICS					
I _{F(AV)}	8.0 A				
V _{RRM}	100 V to 200 V				
I _{FSM}	100 A				
t _{rr}	20 ns				
V_F at $I_F = 8 A$	0.79 V				
T _J max.	150 °C				

FEATURES

- Oxide planar chip junction
- Ultrafast recovery time
- · Low switching losses, high efficiency
 - High forward surge capability
- Meets MSL level 1, per J-STD-020, LF maximum peak of 245 °C (for TO-263AB package)
- Solder dip 260 °C, 40 s (for TO-220AC and ITO-220AC package)
- Compliant to RoHS directive 2002/95/EC and in accordance to WEEE 2002/96/EC

TYPICAL APPLICATIONS

For use in high frequency rectification and freewheeling application in switching mode converters and inverters for consumer computer, automotive and telecommunication applications.

MECHANICAL DATA

Case: TO-220AC, ITO-220AC, TO-263AB

Epoxy meets UL 94 V-0 flammability rating

Terminals: Matte tin plated leads, solderable per J-STD-002 and JESD 22-B102

E3 suffix for consumer grade, meets JESD 201 class 1A whisker test

Polarity: As marked

Mounting Torque: 10 in-lbs maximum

MAXIMUM RATINGS ($T_C = 25 \text{ °C}$ unless otherwise noted)						
PARAMETER	SYMBOL	U8BT	U8CT	U8DT	UNIT	
Maximum repetitive peak reverse voltage	V _{RRM}	100	150	200	V	
Maximum average forward rectified current (Fig. 1)	V _{F(AV)}	8.0			V	
Peak forward surge current 8.3 ms single half sine-wave superimposed on rated load	I _{FSM}	100			А	
Isolation voltage (ITO-220AC only) from terminals to heatsink t = 1 min	V _{AC}	1500			v	
Operating junction and storage temperature range	T _J , T _{STG}	- 55 to + 150			°C	

U(F,B)8BT thru U(F,B)8DT

Vishay General Semiconductor



ELECTRICAL CHARACTERISTICS ($T_c = 25$ °C unless otherwise noted)							
PARAMETER	TEST CONDITIONS		SYMBOL	TYP.	MAX.	UNIT	
Instantaneous forward voltage ⁽¹⁾	l _F = 5 A l _F = 8 A l _F = 20 A	T _A = 25 °C	V _F -	0.90 0.96 1.12	- 1.02 -	v	
	l _F = 5 A l _F = 8 A l _F = 20 A	T _A = 150 °C		0.72 0.79 0.99	- 0.86 -		
Reverse current ⁽²⁾	Rated V _R	T _A = 25 °C T _A = 100 °C	۱ _R	200	10 500	μΑ	
Reverse recovery time	I _F = 0.5 A, I _R = 1.0 A, I _{rr} = 0.25 A		t _{rr}	15	20	ns	
Reverse recovery time	$I_F = 1.0 \text{ A}, \text{ dI/dt} = 100 \text{ A/}\mu\text{s}, \text{V}_R = 30 \text{ V},$ $I_{rr} = 0.1 \text{ I}_{RM}$		t _{rr}	19	-	ns	
Storage charge			Q _{rr}	7.1	-	nC	
Reverse recovery time	$I_{F}=8~\text{A},~\text{dI/dt}=50~\text{A/}\mu\text{s},~\text{V}_{R}=30~\text{V},\\I_{rr}=0.1~\text{I}_{RM}$		t _{rr}	23	-	ns	
Storage charge			Q _{rr}	6.5	-	nC	
Typical junction capacitance	4.0 V, 1 MHz		CJ	25	-	pF	

Notes:

(1) Pulse test: 300 μs pulse width, 1 % duty cycle

(2) Pulse test: Pulse width \leq 40 ms

THERMAL CHARACTERISTICS ($T_c = 25 \degree C$ unless otherwise noted)						
PARAMETER	SYMBOL	U8XT	UF8XT	UB8XT	UNIT	
Typical thermal resistance from junction to case	$R_{ ext{ heta}JC}$	4.0	5.0	4.0	°C/W	

ORDERING INFORMATION (Example)							
PACKAGE	PREFERRED P/N	UNIT WEIGHT (g)	PACKAGE CODE	BASE QUANTITY	DELIVERY MODE		
TO-220AC	U8DT-E3/4W	1.83	4W	50/tube	Tube		
ITO-220AC	UF8DT-E3/4W	1.69	4W	50/tube	Tube		
TO-263AB	UB8DT-E3/4W	1.37	4W	50/tube	Tube		
TO-263AB	UB8DT-E3/8W	1.37	8W	800/reel	Tape and reel		



New Product

U(F,B)8BT thru U(F,B)8DT

Vishay General Semiconductor

RATINGS AND CHARACTERISTICS CURVES

 $(T_A = 25 \ ^{\circ}C \text{ unless otherwise noted})$

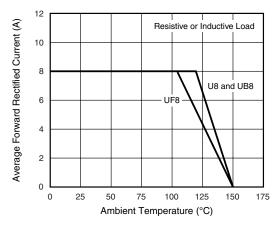


Figure 1. Maximum Forward Current Derating Curve

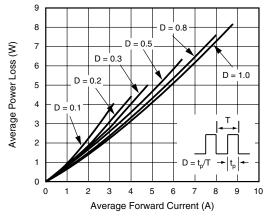


Figure 2. Forward Power Loss Characteristics

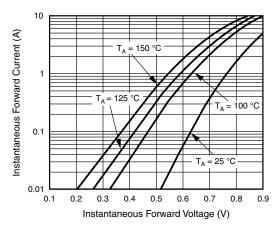


Figure 3. Typical Instantaneous Forward Charateristics

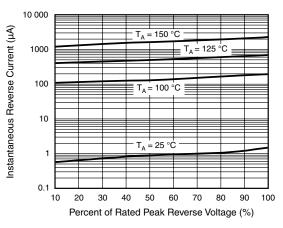


Figure 4. Typical Reverse Leakage Charateristics

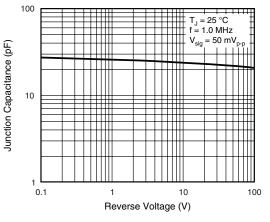


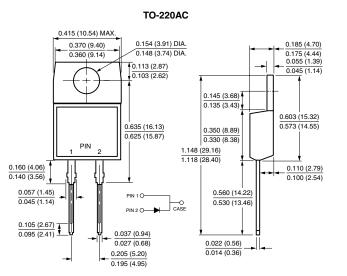
Figure 5. Typical Junction Capacitance

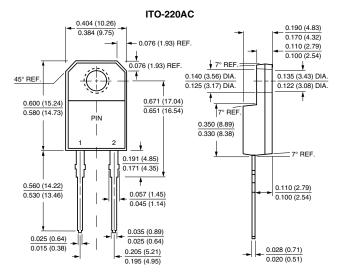
U(F,B)8BT thru U(F,B)8DT

Vishay General Semiconductor

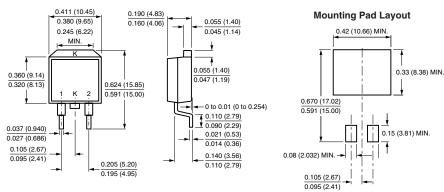


PACKAGE OUTLINE DIMENSIONS in inches (millimeters)





TO-263AB





Vishay

Disclaimer

ALL PRODUCT, PRODUCT SPECIFICATIONS AND DATA ARE SUBJECT TO CHANGE WITHOUT NOTICE TO IMPROVE RELIABILITY, FUNCTION OR DESIGN OR OTHERWISE.

Vishay Intertechnology, Inc., its affiliates, agents, and employees, and all persons acting on its or their behalf (collectively, "Vishay"), disclaim any and all liability for any errors, inaccuracies or incompleteness contained in any datasheet or in any other disclosure relating to any product.

Vishay makes no warranty, representation or guarantee regarding the suitability of the products for any particular purpose or the continuing production of any product. To the maximum extent permitted by applicable law, Vishay disclaims (i) any and all liability arising out of the application or use of any product, (ii) any and all liability, including without limitation special, consequential or incidental damages, and (iii) any and all implied warranties, including warranties of fitness for particular purpose, non-infringement and merchantability.

Statements regarding the suitability of products for certain types of applications are based on Vishay's knowledge of typical requirements that are often placed on Vishay products in generic applications. Such statements are not binding statements about the suitability of products for a particular application. It is the customer's responsibility to validate that a particular product with the properties described in the product specification is suitable for use in a particular application. Parameters provided in datasheets and/or specifications may vary in different applications and performance may vary over time. All operating parameters, including typical parameters, must be validated for each customer application by the customer's technical experts. Product specifications do not expand or otherwise modify Vishay's terms and conditions of purchase, including but not limited to the warranty expressed therein.

Except as expressly indicated in writing, Vishay products are not designed for use in medical, life-saving, or life-sustaining applications or for any other application in which the failure of the Vishay product could result in personal injury or death. Customers using or selling Vishay products not expressly indicated for use in such applications do so at their own risk and agree to fully indemnify and hold Vishay and its distributors harmless from and against any and all claims, liabilities, expenses and damages arising or resulting in connection with such use or sale, including attorneys fees, even if such claim alleges that Vishay or its distributor was negligent regarding the design or manufacture of the part. Please contact authorized Vishay personnel to obtain written terms and conditions regarding products designed for such applications.

No license, express or implied, by estoppel or otherwise, to any intellectual property rights is granted by this document or by any conduct of Vishay. Product names and markings noted herein may be trademarks of their respective owners.